

INSTRUCTIONS

2021-08-03



MID-FRAME AIR DEFLECTORS

GENERAL

Kit Numbers

58002-09, 58002-09A, 57200157, 57200356

J04715

Models

For model fitment information, see the P&A retail catalog or the Parts and Accessories section of www.harley-davidson.com (English only).

Kit Contents

See Figure 3 and Table 1.

INSTALL

NOTE

MY2016 and earlier models, speed nuts need to be installed to vehicle frame. Later models, nuts have been welded to vehicle frame.

- 1. Remove and discard rear spark plug wire retainer.
- 2. Figure 1 Install speed nut (3) through large hole with flat side facing down.
 - a. Align threaded holes to small mounting holes in plate.
- 3. Figure 1 Install special nuts (4) into bottom hex hole (2).
 - See Figure 3 and Table 1 Install washer (2) to screw (1).
 - b. Insert screw (1) fully into special nut (4).
 - c. Press special nut assembly firmly against crossmember.
 - d. Tighten screw (1) (approximately 2-1/2 turns). Torque: 6.8 N·m (60 **in-lbs**)
 - e. Remove screw (1) and washer (2).
 - f. Repeat procedure for opposite side.

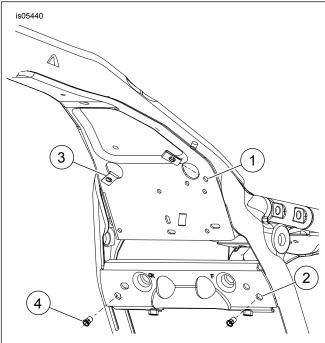
4. NOTE

Do not use LOCTITE® on fasteners as damage to air deflectors will occur.

Position left deflector behind park plug wire and evaporative tube (if present).

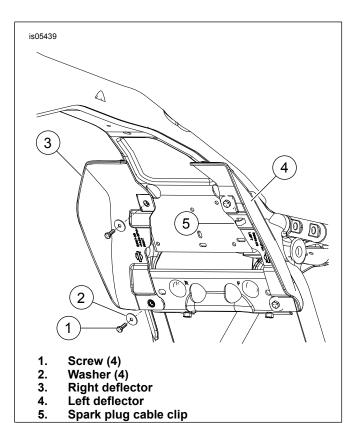
Figure 2 Install mid-frame deflector (3, 4).

- 5. Install washers (2) and screws (1). Tighten. Torque: 2.8–3.9 N·m (25–35 in-lbs)
- 6. Attach rear spark plug wire to left deflector cable clip (5).



- 1. Top hole, speed nut location
- 2. Bottom hex hole, special nut location
- 3. Speed nut (2)
- 4. Special nut (2)

Figure 1. Fastener Locations



SERVICE PARTS

Table 1. Service Parts

Item	Description (Quantity)	Part Num-
		ber
1	Screw (4)	3787
2	Flat washer (4)	6036
3	Speed nut (2)	8108
4	Special nut (2)	8194
5	Mid-frame air deflector, right (for 58167-09)	58167-09
	Mid-frame air deflector, right (for 58002-	58002-09
	09A, without chassis fan)	
	Mid-frame air deflector, right (for 57200157,	58167-09
	with chassis fan)	
	Mid-frame air deflector, translucent right	57200243
6	Mid-frame air deflector, left	58169-09
	Mid-frame air deflector, translucent left	57200256

Figure 2. Installing Air Deflectors

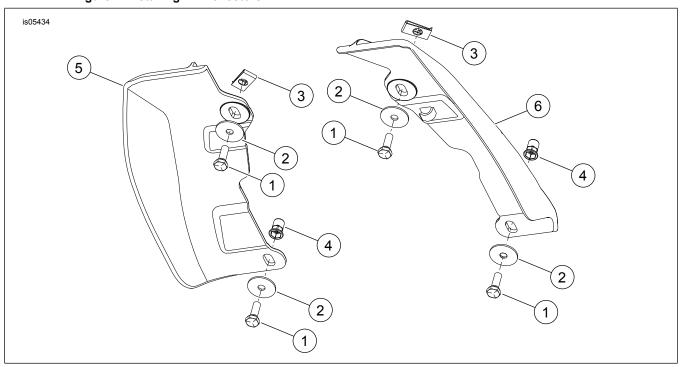


Figure 3. Service Parts: Mid-Frame Air Deflectors

2/2 J04715